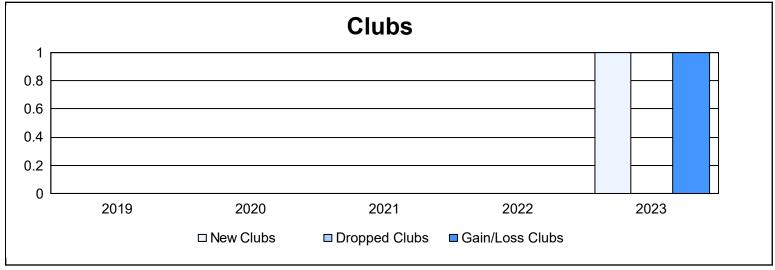
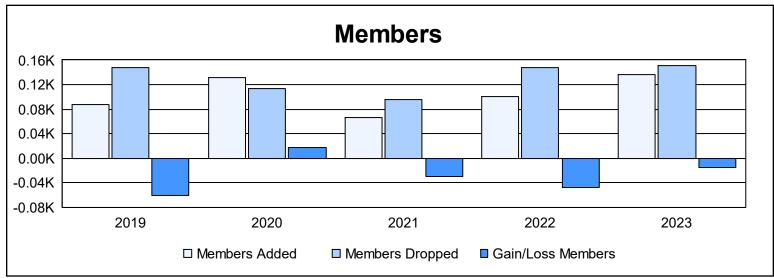
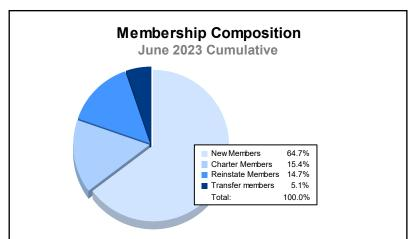
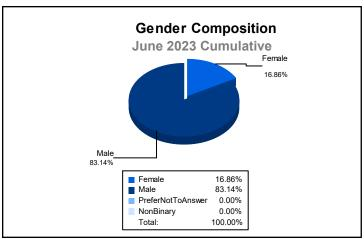
District 110BZ As of June 2023 Cumulative

Year	New Clubs	Dropped Clubs	Gain/ Loss Clubs	New Members	Charter Members	Reinstate Members	Transfer Members	Total Member Added	Total Members Dropped	Gain/ Loss Members
2018-2019	0	0	0	80	0	2	5	87	148	-61
2019-2020	0	0	0	125	0	1	5	131	114	17
2020-2021	0	0	0	55	0	5	6	66	96	-30
2021-2022	0	0	0	92	0	7	2	101	148	-47
2022-2023	1	0	1	88	21	20	7	136	151	-15
Average	0	0	0	88	4	7	5	104	131	-27









MBR0065 Page 2 of 2 9/8/2023 4:12:12PM